

ELC 4351: Digital Signal Processing

Liang Dong

Introduction

Classificatio of Signals

The Concept of Frequency

Analog-to-Digital and Digital-to-Analog Conversion

ELC 4351: Digital Signal Processing

Liang Dong

Department of Electrical and Computer Engineering Baylor University

liang_dong@baylor.edu

November 21, 2018



Outline

ELC 4351: Digital Signal Processing

Liang Dong

Introduction

Classification of Signals

The Concept of Frequency

Analog-to-Digital and Digital-to-Analog Conversion

1 Introduction

2 Classification of Signals

3 The Concept of Frequency

4 Analog-to-Digital and Digital-to-Analog Conversion



ELC 4351: Digital Signal Processing

Liang Dong

Introduction

Classificatio of Signals

The Concept of Frequency

Analog-to-Digital and Digital-to-Analog Conversion Digital hardware: Digital computer and digital signal processor (DSP)



ELC 4351: Digital Signal Processing

Liang Dong

Introduction

Classification of Signals

The Concept of Frequency

Analog-to-Digital and Digital-to-Analog Conversion Digital hardware: Digital computer and digital signal processor (DSP)

▲ロ ▶ ▲周 ▶ ▲ ヨ ▶ ▲ ヨ ▶ ● の Q @

Software: Programmable operations



ELC 4351: Digital Signal Processing

Liang Dong

Introduction

Classification of Signals

The Concept of Frequency

Analog-to-Digital and Digital-to-Analog Conversion

- Digital hardware: Digital computer and digital signal processor (DSP)
- Software: Programmable operations
- A higher order of precision and robustness against noise, interference, uncertainty, etc.



ELC 4351: Digital Signal Processing

Liang Dong

Introduction

Classificatior of Signals

The Concept of Frequency

Analog-to-Digital and Digital-to-Analog Conversion

- Digital hardware: Digital computer and digital signal processor (DSP)
 - Software: Programmable operations
- A higher order of precision and robustness against noise, interference, uncertainty, etc.
- Sampling and quantization bring a distortion

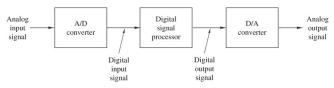


Figure 1.1.3 Block diagram of a digital signal processing system.



Signals, Systems, and Signal Processing

ELC 4351: Digital Signal Processing

Liang Dong

Introduction

Classification of Signals

The Concept of Frequency

Analog-to-Digital and Digital-to-Analog Conversion A signal is any physical quantity that varies with time, space, or any other independent variable or variables.

 $s_1(t) = 5t$

$$s_2(t) = A\cos(2\pi f_c t + \theta)$$

$$s_3(x, y) = 2x + 4xy + 9y$$

$$s_1(nT_s) = 5nT_s, \ t = nT_s, n = 0, 1, 2, \dots$$

 $s[n] = 5nT_s$



Signals, Systems, and Signal Processing

ELC 4351: Digital Signal Processing

Liang Dong

Introduction

Classificatio of Signals

The Concept of Frequency

Analog-to-Digital and Digital-to-Analog Conversion A system can perform an operation on a signal. Such operation is referred to as signal processing.

 $x(n) \longrightarrow^{F} y(n)$ y(n) = F(x(n))

The system is characterized by the type of operation that it performs on the signal. For example, if the operation is linear, the system is called linear.

$$y(n) = \frac{1}{3}[x(n) + x(n-1) + x(n-2)]$$



ELC 4351: Digital Signal Processing

Liang Dong

Introduction

Classification of Signals

The Concept of Frequency

Analog-to-Digital and Digital-to-Analog Conversion

1 Multichannel and multidimensional signals



ELC 4351: Digital Signal Processing

Liang Dong

Introduction

Classification of Signals

The Concept of Frequency

Analog-to-Digital and Digital-to-Analog Conversion

- **1** Multichannel and multidimensional signals
- 2 Continuous-time vs. discrete-time signals



ELC 4351: Digital Signal Processing

Liang Dong

Introduction

Classification of Signals

The Concept of Frequency

Analog-to-Digital and Digital-to-Analog Conversion Multichannel and multidimensional signals
 Continuous-time vs. discrete-time signals
 Continuous-valued vs. discrete-valued signals

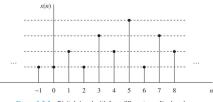


Figure 1.2.5 Digital signal with four different amplitude values.

▲ロ ▶ ▲ □ ▶ ▲ □ ▶ ▲ □ ▶ ▲ □ ▶ ● ○ ○ ○



ELC 4351: Digital Signal Processing

Liang Dong

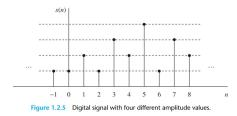
Introduction

Classification of Signals

The Concept of Frequency

Analog-to-Digital and Digital-to-Analog Conversion

- Multichannel and multidimensional signals
 Continuous-time vs. discrete-time signals
- Continuous-valued vs. discrete-valued signals



▲ロ ▶ ▲ □ ▶ ▲ □ ▶ ▲ □ ▶ ▲ □ ▶ ● ○ ○ ○

4 Deterministic vs. random signals



The Concept of Frequency

ELC 4351: Digital Signal Processing

Liang Dong

Introduction

Classification of Signals

The Concept of Frequency

Analog-to-Digital and Digital-to-Analog Conversion The concept of frequency is directly related to the concept of time. It has the dimension of inverse time.



The Concept of Frequency

ELC 4351: Digital Signal Processing

Liang Dong

Introduction

Classification of Signals

The Concept of Frequency

Analog-to-Digital and Digital-to-Analog Conversion

Continuous-Time Sinusoidal Signals

$$x_{a}(t) = A\cos(\Omega t + heta), \ -\infty < t < \infty$$

A is the amplitude of the sinusoid, Ω is the frequency in radians per second (rad/s), and θ is the phase in radians.



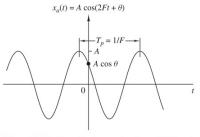


Figure 1.3.1 Example of an analog sinusoidal signal.



Continuous-Time Sinusoidal Signals

ELC 4351: Digital Signal Processing

Liang Dong

Introduction

Classificatio of Signals

The Concept of Frequency

Analog-to-Digital and Digital-to-Analog Conversion $x_a(t)$ is periodic with fundamental period $T_p = 1/F$.

$$x_a(t+T_p)=x_a(t)$$

Complex Exponential Signals

 $x_a(t) = Ae^{j(\Omega t + \theta)} = A\cos(\Omega t + \theta) + jA\sin(\Omega t + \theta)$



Continuous-Time Sinusoidal Signals

ELC 4351: Digital Signal Processing

Liang Dong

Introduction

Classification of Signals

The Concept of Frequency

Analog-to-Digital and Digital-to-Analog Conversion $x_a(t)$ is periodic with fundamental period $T_p = 1/F$.

$$x_a(t+T_p)=x_a(t)$$

Complex Exponential Signals

 $x_a(t) = Ae^{j(\Omega t + \theta)} = A\cos(\Omega t + \theta) + jA\sin(\Omega t + \theta)$

▲ロ ▶ ▲ □ ▶ ▲ □ ▶ ▲ □ ▶ ▲ □ ▶ ● ○ ○ ○

Q: Why use complex signal representation?

A: Easy to calculate
$$\frac{d}{dt}x_a(t)$$
 and $\int x_a(t)dt$.



The Concept of Frequency

ELC 4351: Digital Signal Processing

Liang Dong

Introduction

Classification of Signals

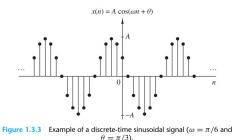
The Concept of Frequency

Analog-to-Digital and Digital-to-Analog Conversion Discrete-Time Sinusoidal Signals

$$x(n) = A\cos(\omega n + \theta), \ -\infty < n < \infty$$

n is the sample number, *A* is the amplitude of the sinusoid, ω is the frequency in radians per sample, and θ is the phase in radians.

$$\omega=2\pi f$$



<ロト < 同ト < 回ト < 回ト = 三日



Discrete-Time Sinusoidal Signals

ELC 4351: Digital Signal Processing

Liang Dong

Introduction

Classificatio of Signals

The Concept of Frequency

Analog-to-Digital and Digital-to-Analog Conversion • A discrete-time sinusoid is periodic only if its frequency *f* is a rational number.

$$\cos(2\pi f(N+n) + \theta) = \cos(2\pi fn + \theta)$$
$$\Rightarrow 2\pi fN = 2k\pi \quad \Rightarrow \quad f = \frac{k}{N}$$

• Discrete-time sinusoids whose frequencies are separated by an integer multiple of 2π are identical.

$$\cos(\omega n + \theta) = \cos((\omega + 2\pi)n + \theta)$$

▲ロ ▶ ▲ □ ▶ ▲ □ ▶ ▲ □ ▶ ▲ □ ▶ ● ○ ○ ○



Discrete-Time Sinusoidal Signals

ELC 4351: Digital Signal Processing

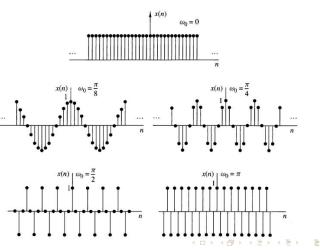
Liang Dong

Introduction

Classificatio of Signals

The Concept of Frequency

Analog-to-Digital and Digital-to-Analog Conversion The highest rate of oscillation in a discrete-time sinusoid is attained when $\omega = \pi$ (or $\omega = -\pi$).



500



Discrete-Time Sinusoidal Signals

- ELC 4351: Digital Signal Processing
- Liang Dong
- Introduction
- Classificatior of Signals
- The Concept of Frequency
- Analog-to-Digital and Digital-to-Analog Conversion

- The frequencies in any interval $\omega_1 \leq \omega \leq \omega_1 + 2\pi$ constitute all the existing discrete-time sinusoids or complex exponentials.
- The frequency range for discrete-time sinusoids is finite with duration 2π .
- We choose the range $0 \le \omega \le 2\pi$ or $-\pi \le \omega \le \pi$ as the fundamental range.



ELC 4351: Digital Signal Processing

Liang Dong

Introduction

Classification of Signals

The Concept of Frequency

Analog-to-Digital and Digital-to-Analog Conversion Continuous-time Exponentials

The basic signals:

$$s_k(t) = e^{jk\Omega_0 t} = e^{j2\pi kF_0 t}, \ k = 0, \pm 1, \pm 2, \dots$$

 $T_p = 1/F_0$ is a common period.

A linear combination of harmonically related complex exponentials

$$x_a(t) = \sum_{k=-\infty}^{\infty} c_k s_k(t) = \sum_{k=-\infty}^{\infty} c_k e^{jk\Omega_0 t}$$

where $c_k, k = 0, \pm 1, \pm 2, ...$ are arbitrary complex constants.



ELC 4351: Digital Signal Processing

Liang Dong

Introduction

Classification of Signals

The Concept of Frequency

Analog-to-Digital and Digital-to-Analog Conversion

$$x_{a}(t) = \sum_{k=-\infty}^{\infty} c_{k}s_{k}(t) = \sum_{k=-\infty}^{\infty} c_{k}e^{jk\Omega_{0}t}$$

- Fourier series expansion for $x_a(t)$.
- The signal x_a(t) is periodic with fundamental period T_p = 1/F₀.

▲ロ ▶ ▲ □ ▶ ▲ □ ▶ ▲ □ ▶ ▲ □ ▶ ● ○ ○ ○

- $\{c_k\}$ are the Fourier series coefficients.
- s_k is the *k*th harmonic of $x_a(t)$.



ELC 4351: Digital Signal Processing

Liang Dong

Introduction

Classificatio of Signals

The Concept of Frequency

Analog-to-Digital and Digital-to-Analog Conversion Discrete-time Exponentials

The basic signals:

$$s_k(n) = e^{j2\pi k f_0 n}, \ k = 0, \pm 1, \pm 2, \dots$$

We choose $f_0 = 1/N$.

$$s_k(n) = e^{j2\pi kn/N}, \ k = 0, 1, 2, \dots, N-1$$

$$s_{k+N}(n) = e^{j2\pi n(k+N)/N} = e^{j2\pi n}s_k(n) = s_k(n)$$

◆□▶ ◆□▶ ◆三▶ ◆三▶ ○□ ● ◇◇◇



ELC 4351: Digital Signal Processing

Liang Dong

Introduction

Classification of Signals

The Concept of Frequency

Analog-to-Digital and Digital-to-Analog Conversion A linear combination of harmonically related complex exponentials

$$x(n) = \sum_{k=0}^{N-1} c_k s_k(n) = \sum_{k=0}^{N-1} c_k e^{j2\pi kn/N}$$

where $c_k, k = 0, 1, 2, ..., N-1$ are arbitrary complex constants.

- Fourier series expansion for discrete-time sequence x(n).
- The signal x(n) is periodic with fundamental period N.

ション ふゆ アメリア メリア しょうくしゃ

- $\{c_k\}$ are the Fourier series coefficients.
- s_k is the *k*th harmonic of x(n).



Analog-to-Digital (A/D) Converter



Liang Dong

Introduction

Classification of Signals

The Concept of Frequency

Analog-to-Digital and Digital-to-Analog Conversion

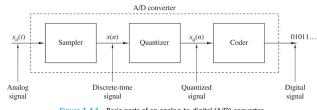


Figure 1.4.1 Basic parts of an analog-to-digital (A/D) converter.

Sampling: Conversion of a continuous-time signal into a discrete-time signal

イロト 不得 トイヨト イヨト

-



Analog-to-Digital (A/D) Converter



Liang Dong

Introduction

Classification of Signals

The Concept of Frequency

Analog-to-Digital and Digital-to-Analog Conversion

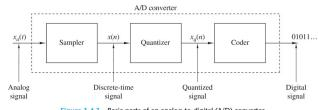


Figure 1.4.1 Basic parts of an analog-to-digital (A/D) converter.

- Sampling: Conversion of a continuous-time signal into a discrete-time signal
- Quantization: Conversion of a continuous-valued signal into a discrete-valued signal



Analog-to-Digital (A/D) Converter



Liang Dong

Introduction

Classification of Signals

The Concept of Frequency

Analog-to-Digital and Digital-to-Analog Conversion

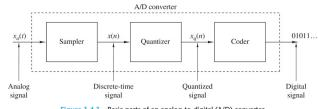


Figure 1.4.1 Basic parts of an analog-to-digital (A/D) converter.

- Sampling: Conversion of a continuous-time signal into a discrete-time signal
- Quantization: Conversion of a continuous-valued signal into a discrete-valued signal
- Coding: Each discrete-valued sample is represented by a *b*-bit binary sequence